30" Slide-In Gas Range





GENERAL PROPERTIES	
Туре	Slide-In
Size	30"
Finish	Stainless Steel
Ergonomic Tilted Control and Display Panel	Yes
Oven Control Type	Electronic Controls with Multi-Color LED Display
Cooktop Control Type	Knob Control
Control Key Lock	Yes
Drawer Type	Storage
Exterior Side Walls	Black
Fuel Type	Natural Gas







PREMIUM TECHNOLOGY



ERGONOMIC TILTED CONTROL AND DISPLAY PANEL

Ergonomic and Stylish: Elevate
Your Cooking Experience with an
Inclined Control Panel Range. New
Beko Slide-in Ranges come with an
inclined control panel which offers
a user-friendly and ergonomic
design that makes it easy to view
and adjust cooking settings.



ULTIMATE COOKING POWER WITH 18,000 BTU DUAL RING BURNER

Boil water rapidly and sear meats to perfection with its extraordinary heat output. The dual ring design offers precise temperature control and even heat distribution, ensuring your food is cooked to mouthwatering perfection every time. Its high efficiency operation not only saves you time but also reduces your energy consumption, making it an eco-friendly choice for your kitchen.



SPACIOUS OVEN INTERIOR FOR CULINARY CREATIVITY

For the cook who enjoys some extra room, Beko's oven interiors are one of the most spacious in their class. With this expanded oven space, you can cook multiple dishes at once or accommodate large roasts and baking sheets with ease. Enjoy the ultimate cooking convenience and unleash your culinary creativity with our range's spacious and versatile interior.





OVEN FEATURES & FUNCTIONS	
Capacity	5.9 cu. ft. (Main Oven) + 1.4 cu. ft. (Storage Drawer)
Convection Type	-
Functions	7
Cooking Functions	Bake, Broil, Roast, Bread Proof
Pyrolytic Self-Cleaning	Yes†
Sabbath Mode	Yes
Door Cooling System	4 Pane Heat-Resistant Glass (Inner Glass Removable)
Interior Illumination	1 x Halogen Lights
Oven Racks	2
Oven Rack Positions	6
12-24 Hour Clock Format	Yes
Preheat Indicator (Audible Signal)	Yes

	,	
COOKTOP – FEATURES & PERFORMANCE		
Burner Configuration	5 Burners	
Front Left	12,500 BTU	
Rear Left	7,000 BTU	
Center	18,000 BTU	
Front Right	12,500 BTU	
Rear Right	7,000 BTU	
Simmer Function	Yes	
Grates	Cast Iron*	
Electric Ignition with Auto Reignition	Yes	

TECHNICAL INFORMATION	
Volts / Frequency	110-120 V, 60 Hz
Power Cord	Attached to Range

DIMENSIONS & WEIGHT		
Product (H x W x D) (in)	38 ³ /16** x 29 ¹⁵ /16 x 29	
Depth (Incl. Handle) (in)	29	
Depth (w/o Handle) (in)	28 3/4	
Interior (H x W x D) (in)	17 ³ / ₁₆ x 24 ¹ / ₄ x 19 ¹ / ₂	
Adjustable Leveling Feet	Yes	
Required Cutout Size (H x W x D) (in)	36 x 30 x 25	
Carton (H x W x D) (in)	40 ²³ /64 x 32 ²⁵ /32 x 30 ³ /8	
Product Weight (lbs)	248	
Shipping Weight (lbs)	306	

ACCESSORIES (INCLUDED)	
LP Conversion Kit	Yes
Cast Iron Wok Ring Attachment	Yes
Anti-Tip Bracket	Yes

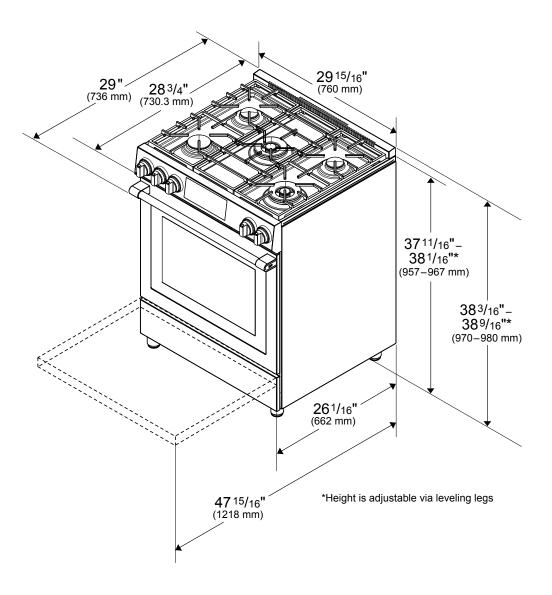
ACCESSORIES (OPTIONAL / NOT INCLUDED)		
Side Trim Kit, Stainless Steel	OW3001	
Side Trim Kit, Black	OW3002	
Height-Adjustable Telescopic Roller-Rack	RT3001	

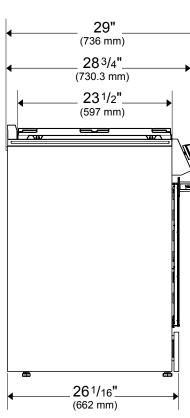
WARRANTY	
Parts & Labor	2-Year Full Warranty

*Hand wash only; grates are not dishwasher-safe **Height is adjustable to 38 9/16" via leveling legs †Oven racks need to be removed during the self-cleaning



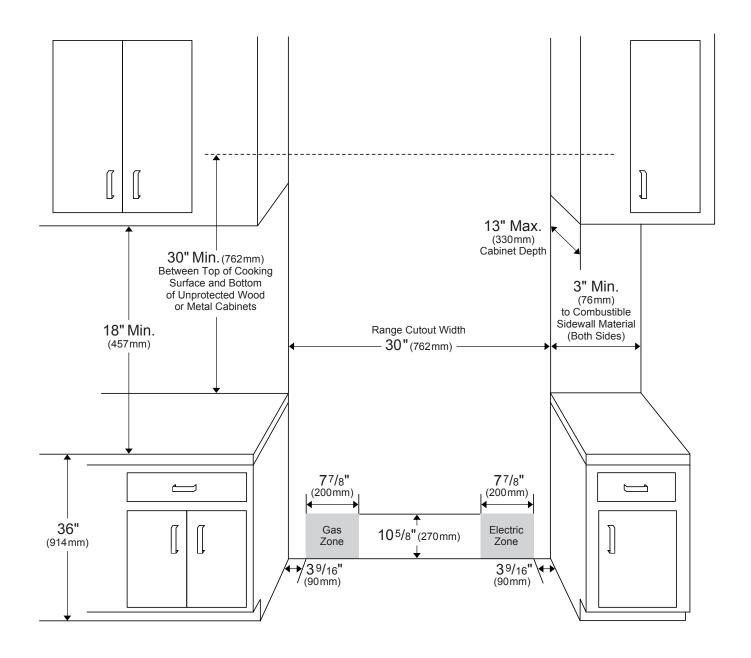
30" Slide-In Gas Range







30" Slide-In Gas Range



NOTE TO THE INSTALLER: All height, width, and depth dimensions are shown in inches (as well as metric). Beko U.S., Inc. reserves the absolute and unrestricted right to change product materials and specifications, at any time, without notice. Please visit our website, www.BekoAppliances.com, or call 888.352.2356 to verify the latest specifications with final dimensional data and other details prior to installation and making a cutout. Applicable product limited warranty information may be found in accompanying product materials, or you may contact your account manager for further details. Proper installation is the responsibility of the installer. Product failure due to improper installation is not covered under the Limited Warranty.