## **MW0FS30100SS**



### Countertop Microwave Oven and 30" Built-In Trim Kit





Shown with optional 30" trim kit

| GENERAL PROPERTIES |                                  |
|--------------------|----------------------------------|
| Color              | Stainless Steel with Black Glass |
| Interior Finish    | White                            |
| Capacity           | 2.2 cu. ft.                      |
| Control Type       | Touch Control w/ LED Display     |
| Door Opening Type  | Side Opening w/ Push Button      |

| FEATURES & FUNCTIONS           |                   |
|--------------------------------|-------------------|
| Microwave Cooking              | Yes               |
| Sensor Cooking                 | Yes               |
| Auto-cooking                   | Yes (9 Functions) |
| Defrost                        | Yes               |
| Glass Turntable Diameter (in.) | 16.5              |
| Quick Start                    | Yes               |
| Start /+ 30 Seconds            | Yes               |
| Stop/Cancel/Clear              | Yes               |
| End of Cooking Reminder        | Yes               |
| Child Lock                     | Yes               |
| Power Levels                   | 10                |
| Digital Clock                  | Yes               |
| Kitchen Timer                  | Yes               |
| Interior Light                 | Yes               |

### **BUILT-IN INTEGRATION**

Make your microwave look like it naturally belongs there. This microwave with trim kit allows for a seamless, built-in look.

### **PREMIUM TECHNOLOGY**

# AUTOMATIC SENSOR PROGRAMS

Eliminate the need to set the cooking time and power level. Beko's automatic sensor programs simplify cooking for the best results.

# 16.5" INTERIOR DIAMETER - TURNTABLE

The spacious interior and large, 16.5" turntable accommodates larger cookware and containers.

# MW0FS30100SS



## Countertop Microwave Oven and 30" Built-In Trim Kit

| COOKING - MENU PRESETS |     |
|------------------------|-----|
| Popcorn                | Yes |
| Potato                 | Yes |
| Pizza Reheat           | Yes |
| Beverage               | Yes |
| Frozen Entrée          | Yes |
| Frozen Vegetables      | Yes |
| Memory                 | Yes |

| TECHNICAL INFORMATION         |               |
|-------------------------------|---------------|
| Microwave Output Power (Max.) | 1,100 W       |
| Rated Input Power             | 1,500 W       |
| Required Power Supply         | 120 V / 60 Hz |
| Circuit Breaker (Min.)        | 20 A          |
| Plug Type                     | 120V, 3-Prong |
| Power Cord Length (in.)       | 39            |

| DIMENSIONS & WEIGHT                    |   |  |
|--|---|--|
| Product (H x W x D) (in.)              | 12 11/16 x 24 7/16 x 19 5/8             |  |
| 30" Trim Kit (H x W x D) (in.)         | 18 7/8 x 29 3/4 x 1                     |  |
| Interior (H x W x D) (in.)             | 11 3/16 x 19 1/16 x 17 13/16            |  |
| Required Cutout Size (H x W x D) (in.) | 17 Min 17 1/8 Max. x<br>25 1/2 x 22 3/4 |  |
| Carton (H x W x D) (in.)               | 16 1/8 x 26 3/4 x 22 1/2                |  |
| Net Weight (lbs.)                      | 43                                      |  |
| Shipping Weight (lbs.)                 | 49.6                                    |  |

| ACCESSORIES (INCLUDED) |     |
|------------------------|-----|
| Glass Turntable        | Yes |

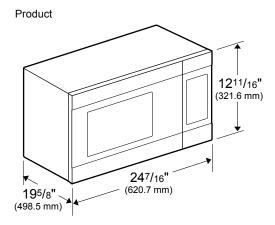
| ACCESSORIES (OPTIONAL / NOT INCLUDED)   |              |
|---|--------------|
| 30" Built-in Trim Kit (sold separately) | MWOKT30100SS |

| WARRANTY         |                      |
|------------------|----------------------|
| Entire Appliance | 2-Year Full Warranty |

## **MW0FS30100SS**



### Countertop Microwave Oven and 30" Built-In Trim Kit

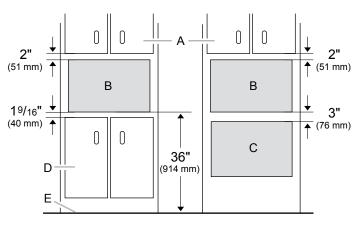


#### Installation Options

The microwave oven may be installed over a built-in oven. If installing over a built-in oven, make sure there is a minimum of 3" (76 mm) between the top of the lower oven cutout and the microwave oven cutout floor.

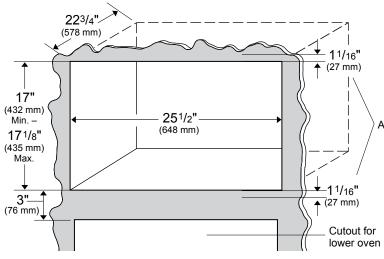
The microwave oven may also be installed in a cabinet by itself (without a built-in oven below). For best usability, we recommend a minimum distance of 36" (914 mm) from the floor to the cutout floor.

Make sure the surrounding cabinetry has clearance to open and close freely. Allow a clearance of at least  $1^9/16$ " (40 mm) below the cutout floor (3" [7.6 mm] for installation above a built-in oven), and a clearance of at least 2" (51 mm) above the cutout opening.



- A. Upper cabinet
- D. Lower cabinets
- B. Microwave oven cutout
- out E. Floor
- C. Lower oven cutout

### Required Cutout Dimensions with Trim Kit

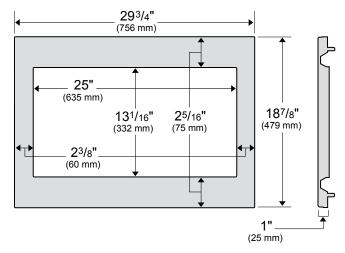


#### A. Trim kit frame overhang

#### Notes:

- Height dimension is critical: 17" (432 mm) minimum, 17<sup>1</sup>/<sub>8</sub>" (435 mm) maximum.
- Width and depth measurements have ±1/16" (2 mm) tolerance.
- 3" (76 mm) minimum dimension is from lower oven cutout ceiling to microwave oven cutout floor.
- Trim kit frame extends 11/16" (27 mm) above and below the cutout opening.

### Trim Kit Frame Dimensions



NOTE TO THE INSTALLER: All height, width, and depth dimensions are shown in inches (as well as metric). Beko U.S., Inc. reserves the absolute and unrestricted right to change product materials and specifications, at any time, without notice. Please visit our website, www.BekoAppliances.com, or call 888.352.2356 to verify the latest specifications with final dimensional data and other details prior to installation and making a cutout. Applicable product limited warranty information may be found in accompanying product materials, or you may contact your account manager for further details. Proper installation is the responsibility of the installer. Product failure due to improper installation is not covered under the Limited Warranty.