DDT38532XIHHW



Top Control, Pocket Handle Dishwasher, 8 Programs, 45 dBA, Hardwired



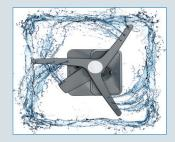




GENERAL PROPERTIES	
Style	Top Control
Finish	Fingerprint-Free Stainless Steel
Handle	Pocket Handle
Connectivity	_
Tub Type	Tall Tub
Tub and Door Liner	Stainless Steel
Control Type	Electronic Touch Control
Toe Kick	Black Plastic
Leveling System	4 Leveling Legs

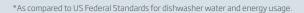
EFFICIENCY	
Energy Efficiency Class	Tier 1
ENERGY STAR® Certified	Most Efficient
Total Annual Energy Consumption (kWh)	256 kWh/year
Total Annual Water Consumption (g)	3.06 - 6.34 g/cycle

PREMIUM TECHNOLOGY



CORNERINTENSE®

The specially designed spray arm rotates on a movable axis instead of a fixed axis. Jets of water continually move in more than just one fixed pattern, to completely cover every part of the dishwasher. It cleans dishes like never before, while using half the water and two-thirds the energy.*





EVERCLEAN™ FILTER

EverClean™ filter technology keeps your dishwasher's filter clean up to four times longer to help maintain the quality of each cycle's wash. A special sprinkler system is built inside the filter which moves in a circular motion to clean the filter's interior.



DEEPWASH™

Extra-dirty, meet extra-powerful. Three water-adjustable jets deliver increased water pressure to a dedicated wash zone. It easily handles several tall bottles or jars with narrow openings, or a larger item.



© 2023 Beko U.S., Inc. 5/23

DDT38532XIHHW



Top Control, Pocket Handle Dishwasher, 8 Programs, 45 dBA, Hardwired

FEATURES	
Number of Wash Cycles	8
SilentTech™	45 dBA
CornerIntense®	Yes
Deep Wash	Yes
EverClean™ Filter	Yes
SelfDry	_
lonGuard	_
Drying System	Active Ventilation
Interior Illumination	Yes
DMSF Overflow Protection	Yes
Turbidity Sensor	Yes
Delay Timer	Yes
Detergent & Rinse Aid Dispenser (with Indicator)	Yes
Flood Protection	Yes
Overflow Safety	Yes
Water Softener	-
Watertap Indicator	Yes
LED Spot (Light Indicator on Floor)	Yes
Interior High Loop with Air Gap	Yes
All-In-1 Tablet	Yes
ProSmart Inverter Motor	Yes
NSF®-Certified - Sanitize Option	Yes

RACK SYSTEM	
Full Size Third Rack	Yes, with Cutlery Tray
Easy Fold Lower Rack Tines	4
Cutlery Basket	Standard, Full-Size
Upper Rack	Full Extension with Ball Bearing Design, 4 Inset Shelves
Easy Fold Upper Rack Tines	3
Height-Adjustable Upper Rack	Yes, 3 Positions, When Loaded
Nylon Coated Racks	Yes

CAPACITY	
Number of Place Settings	16
TECHNICAL INFORMATION	
TECHNICAL INFORMATION Total Power (W)	1,400 W

Total Power (W)	1,400 W
Current (A)	12 A
Volts (V)	120 V
Frequency (Hz)	60 Hz
Power Cord Full Length	Yes
Power Cord Install Length from Edge of Unit When Facing the Door	4 ft.
Minimum Water Pressure (psi)	4.35 - 145
Length Discharge Hose	6 ft.

DIMENSIONS & WEIGHT	
Product (H x W x D) (in)	33 ⁷ /8 x 23 ⁹ /16 x 22 ⁷ /16
Required Cutout Dimensions (H x W x D) (in)	34 x 24 x 24
Net Weight (lbs)	93.26

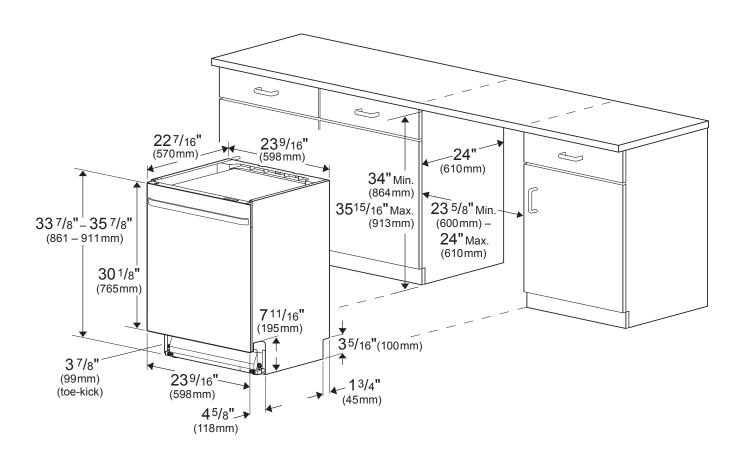
ACCESSORIES (INCLUDED)		
Installation Accessory Pack	1784430063	
Toe Kick	1765810101	
Junction Box for Hardwire Installation	1523160100	
Stemware Rack	1752850100	

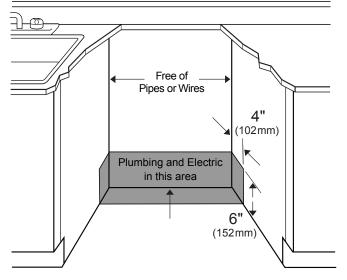
WARRANTY	
All Products	2-Year Full Warranty
	10-Year Warranty – Parts Only

DDT38532XIHHW

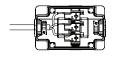


Top Control, Pocket Handle Dishwasher, 8 Programs, 45 dBA, Hardwired

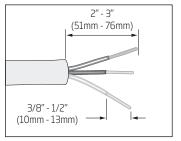




HARDWIRE INSTALLATION



Direct connect box is shipped attached to the dishwasher.



Electrical supply cords must be a minimum #14AWG copper wire. The dishwasher is designed for an electrical supply of 120 V, 60 Hz, AC, connected to a dedicated, properly grounded electrical circuit with a fuse or breaker rated for 15 amperes.



Remove 2" - 3" (51mm-76mm) of house line wire from its outer casing and then remove 3/8"-1/2" (10mm - 13mm) of insulation from each wire.

NOTE TO THE INSTALLER: All height, width, and depth dimensions are shown in inches (as well as metric). Beko U.S., Inc. reserves the absolute and unrestricted right to change product materials and specifications, at any time, without notice. Please visit our website, www.BekoAppliances.com, or call 888.352.2356 to verify the latest specifications with final dimensional data and other details prior to installation and making a cutout. Applicable product limited warranty information may be found in accompanying product materials, or you may contact your account manager for further details. Proper installation is the responsibility of the installer. Product failure due to improper installation is not covered under the Limited Warranty.